BAYESIAN NETWORKS

Chapter 14.1–3

Chapter 14.1–3 1

Outline

- \diamondsuit Syntax
- \diamond Semantics
- \diamond Parameterized distributions

Bayesian networks

A simple, graphical notation for conditional independence assertions and hence for compact specification of full joint distributions

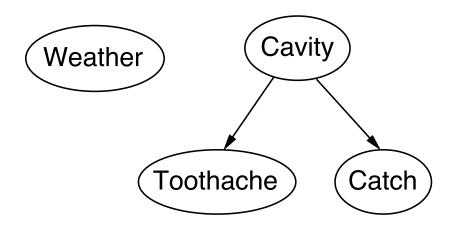
Syntax:

- a set of nodes, one per random variable
- a directed acyclic graph (DAG)(link \approx ''directly influences'')
- a conditional distribution for each node given its parents:

 $\mathbf{P}(X_i | Parents(X_i))$

In the simplest case, conditional distribution represented as a conditional probability table (CPT) giving the distribution over X_i for each combination of parent values

Topology of network encodes conditional independence assertions:



Weather is independent of the other variables

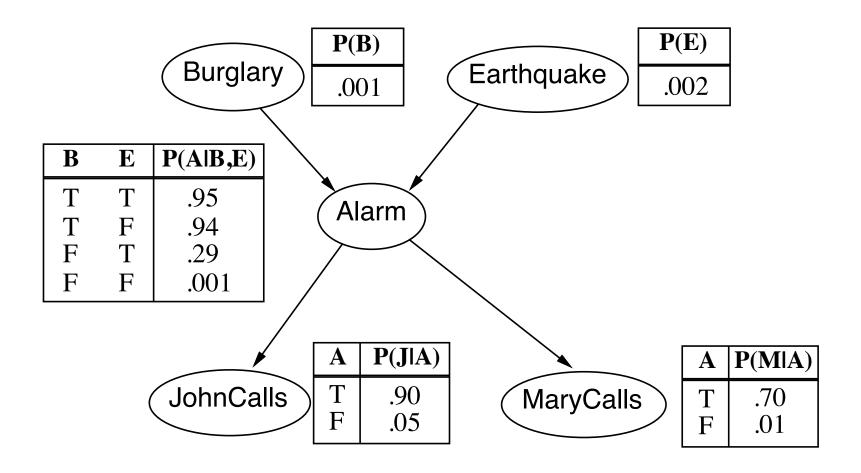
Toothache and Catch are conditionally independent given Cavity

I'm at work, neighbor John calls to say my alarm is ringing, but neighbor Mary doesn't call. Sometimes it's set off by minor earthquakes. Is there a burglar?

Variables: *Burglar*, *Earthquake*, *Alarm*, *JohnCalls*, *MaryCalls* Network topology reflects "causal" knowledge:

- A burglar can set the alarm off
- An earthquake can set the alarm off
- The alarm can cause Mary to call
- The alarm can cause John to call

Example contd.



Compactness of Bayesian Network

Each node is represented with a conditional probability table (CPT). A CPT for Boolean X_i with k Boolean parents has P(B) Burglary Earthouake .001 2^k rows for the combinations of parent values called E P(AIB,E) .95 conditioning cases. Alarm F T F Т .94 F F .29

Each row requires one number p for $X_i = true$ JohnCalls (the number for $X_i = false$ is just 1 - p j- information is implied)

If each variable has no more than k parents, the complete network requires $O(n \cdot 2^k)$ numbers

I.e., grows linearly with n, vs. $O(2^n)$ for the full joint distribution

For burglary net, 1 + 1 + 4 + 2 + 2 = 10 numbers (vs. $2^5 - 1 = 31$)

.001

A P(J|A)

T F .90 .05 P(E)

.002

MaryCalls

A P(MIA)

.70 .01 T F

Global semantics

Two view of Bayesian Netwroks:

representation of the joint probability distribution (how to construct net-works)

encoding of a collection of conditional independence statements. (designing inference procedure)

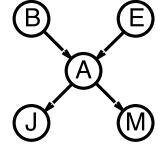
Lets look at it as representation of the joint probability distribution "Global" semantics defines the full joint distribution as the product of the local conditional distributions:

 $P(x_1,\ldots,x_n) = \prod_{i=1}^n P(x_i | parents(X_i))$

e.g., $P(j \wedge m \wedge a \wedge \neg b \wedge \neg e)$

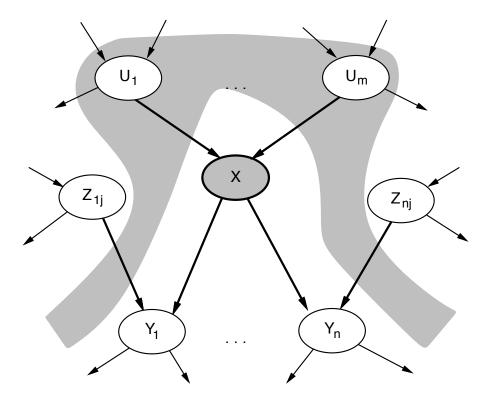
- $= P(j|a)P(m|a)P(a|\neg b,\neg e)P(\neg b)P(\neg e)$
- $= 0.9 \times 0.7 \times 0.001 \times 0.999 \times 0.998$

 ≈ 0.00063



Local semantics

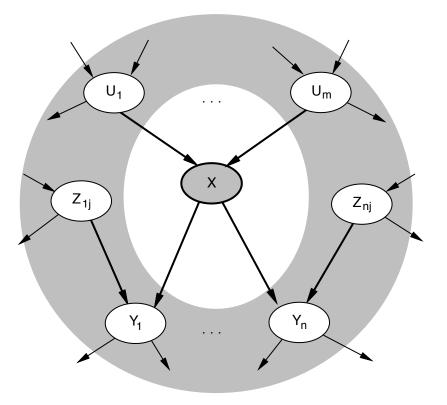
Local semantics: each node is conditionally independent of its nondescendants given its parents



Theorem: Local semantics \Leftrightarrow global semantics

Markov blanket

Each node is conditionally independent of all others given its Markov blanket: parents + children + children's parents



Constructing Bayesian networks

Need a method such that a series of locally testable assertions of conditional independence guarantees the required global semantics

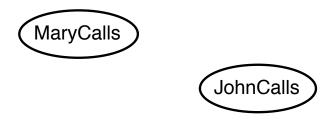
- 1. Choose an ordering of variables X_1, \ldots, X_n
- 2. For i = 1 to n

add X_i to the network select parents from X_1, \ldots, X_{i-1} such that $\mathbf{P}(X_i | Parents(X_i)) = \mathbf{P}(X_i | X_1, \ldots, X_{i-1})$

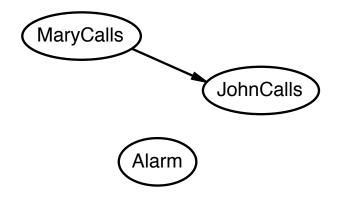
This choice of parents guarantees the global semantics:

$$\mathbf{P}(X_1, \dots, X_n) = \prod_{i=1}^n \mathbf{P}(X_i | X_1, \dots, X_{i-1}) \quad \text{(chain rule)} \\ = \prod_{i=1}^n \mathbf{P}(X_i | Parents(X_i)) \quad \text{(by construction)}$$

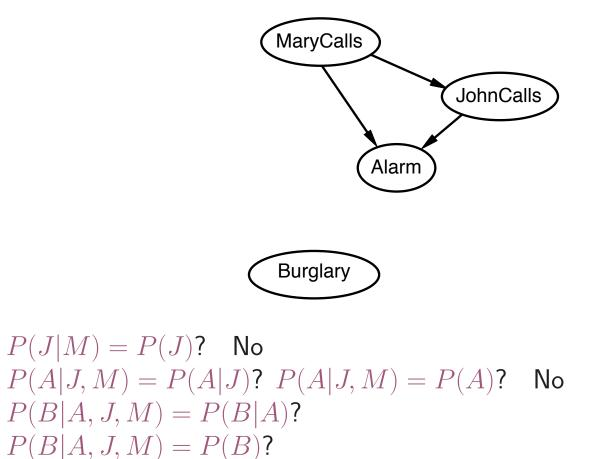
Suppose we choose the ordering $M,\,J,\,A,\,B,\,E$

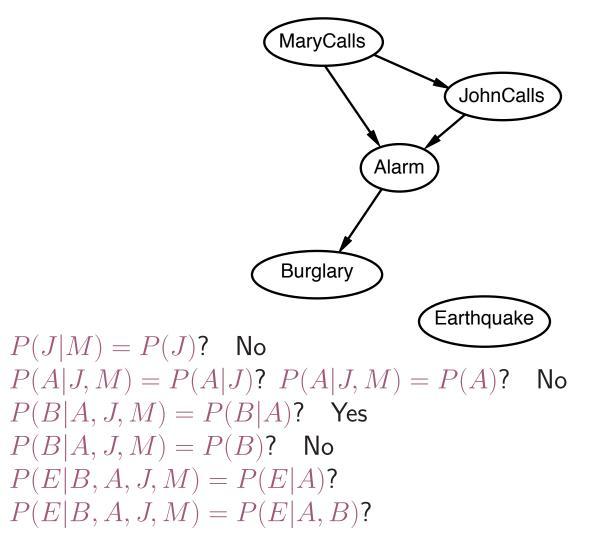


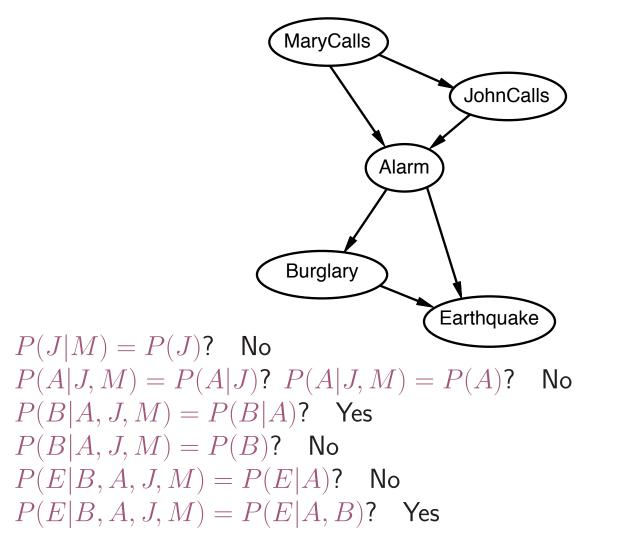
$$P(J|M) = P(J)?$$



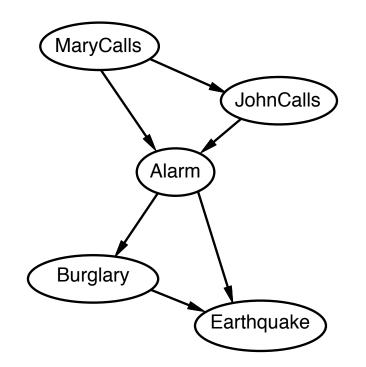
$$\begin{split} P(J|M) &= P(J) \textbf{? No} \\ P(A|J,M) &= P(A|J) \textbf{? } P(A|J,M) = P(A) \textbf{?} \end{split}$$





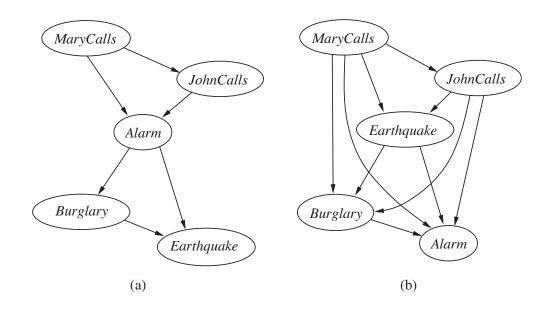


Example contd.



Deciding conditional independence is hard in noncausal directions (Causal models and conditional independence seem hardwired for humans!) Assessing conditional probabilities is hard in noncausal directions Network is less compact: 1 + 2 + 4 + 2 + 4 = 13 numbers needed

Does the order matter?



Yes, If we try to build a diagnostic model with links from symptoms to causes, we end up having to specify additional dependincies between otherwise independent causes. If we stick o a causal model (order node s.t. cause variables comes first), we end up having to specify fewer numbers.

Compact conditional distributions

CPT grows exponentially with number of parents CPT becomes infinite with continuous-valued parent or child

Solution: canonical distributions that are defined compactly

Deterministic nodes are the simplest case: X = f(Parents(X)) for some function f

E.g., Boolean functions $NorthAmerican \Leftrightarrow Canadian \lor US \lor Mexican$

E.g., numerical relationships among continuous variables

 $\frac{\partial Level}{\partial t} = \text{ inflow + precipitation - outflow - evaporation}$

Compact conditional distributions contd.

Noisy-OR distributions model multiple noninteracting causes

- 1) Parents $U_1 \dots U_k$ include all causes (can add leak node)
- 2) Independent failure probability q_i for each cause alone

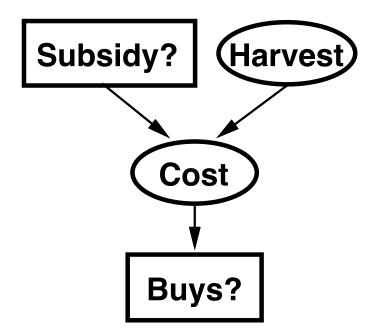
$$\Rightarrow P(X|U_1 \dots U_j, \neg U_{j+1} \dots \neg U_k) = 1 - \prod_{i=1}^j q_i$$

Cold	Flu	Malaria	P(Fever)	$P(\neg Fever)$
F	F	F	0.0	1.0
F	F	Т	0.9	0.1
F	Т	F	0.8	0.2
F	Т	Т	0.98	$0.02 = 0.2 \times 0.1$
Т	F	F	0.4	0.6
Т	F	Т	0.94	$0.06 = 0.6 \times 0.1$
Т	Т	F	0.88	$0.12 = 0.6 \times 0.2$
Т	Т	Т	0.988	$0.012 = 0.6 \times 0.2 \times 0.1$

Number of parameters linear in number of parents

Hybrid (discrete+continuous) networks

Discrete (*Subsidy*? and *Buys*?); continuous (*Harvest* and *Cost*)



Option 1: discretization—possibly large errors, large CPTs Option 2: finitely parameterized canonical families

Continuous variable, discrete+continuous parents (e.g., Cost)
Discrete variable, continuous parents (e.g., Buys?)

Continuous child variables

Need one conditional density function for child variable given continuous parents, for each possible assignment to discrete parents

Most common is the linear Gaussian model, e.g.,:

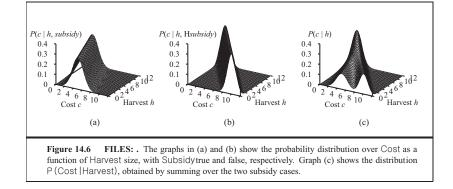
$$P(Cost = c | Harvest = h, Subsidy? = true)$$

= $N(a_th + b_t, \sigma_t)(c)$
= $\frac{1}{\sigma_t \sqrt{2\pi}} exp\left(-\frac{1}{2}\left(\frac{c - (a_th + b_t)}{\sigma_t}\right)^2\right)$

Mean *Cost* varies linearly with *Harvest*, variance is fixed

Linear variation is unreasonable over the full range but works OK if the **likely** range of *Harvest* is narrow

Continuous child variables



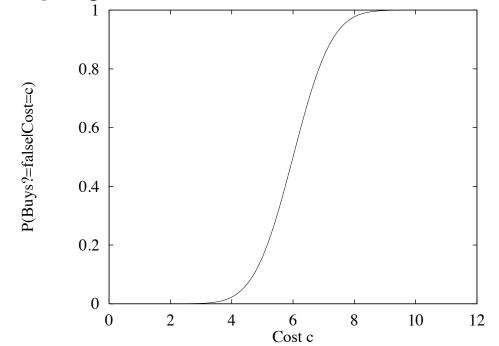
All-continuous network with LG distributions

 \Rightarrow full joint distribution is a multivariate Gaussian

Discrete+continuous LG network is a conditional Gaussian network i.e., a multivariate Gaussian over all continuous variables for each combination of discrete variable values

Discrete variable w/ continuous parents

Probability of *Buys*? given *Cost* should be a "soft" threshold:

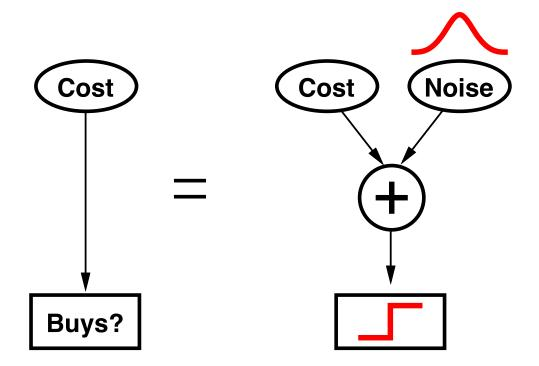


Probit distribution uses integral of Gaussian:

$$\begin{split} \Phi(x) &= \int_{-\infty}^{x} N(0,1)(x) dx \\ P(Buys? = true \mid Cost = c) = \Phi((-c+\mu)/\sigma) \end{split}$$

Why the probit?

- 1. It's sort of the right shape
- 2. Can view as hard threshold whose location is subject to noise

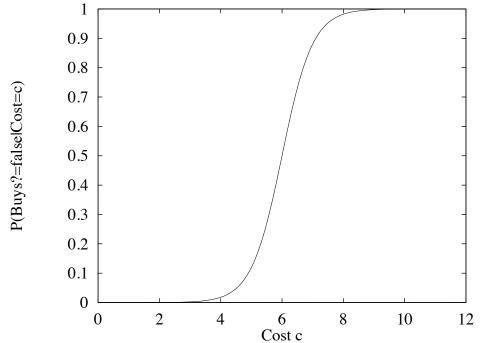


Discrete variable contd.

Sigmoid (or logit) distribution also used in neural networks:

$$P(Buys? = true \mid Cost = c) = \frac{1}{1 + exp(-2\frac{-c+\mu}{\sigma})}$$

Sigmoid has similar shape to probit but much longer tails:



Summary

Bayes nets provide a natural representation for (causally induced) conditional independence

Topology + CPTs = compact representation of joint distribution

Generally easy for (non)experts to construct

Canonical distributions (e.g., noisy-OR) = compact representation of CPTs

Continuous variables \Rightarrow parameterized distributions (e.g., linear Gaussian)